



The FALC Series

Field-adjustable lumen output LED Area Light







field-adjustable lumen output

LED Area Light













PROJECT:

DATE:

TYPE:

PREPARED BY:



KEY FEATURES

Field-adjustable lumen/wattage standard on all models

Standard Secondary Surge Protector

NEMA Twist-lock Control Receptacle and Short Cap included

Multiple Mounting options

Optional Bi-level motion control

TECHNICAL SPECIFICATIONS

COMPLIANCE

UL Listed

UL 1598 Suitable for wet locations

IESNA LM79 & LM-80 Testing

Paclights LED luminaires have been tested by an independent laboratory in accordance with IESNA LM-79 and LM-80.

DLC Qualification

Selected models of this product are on the Design Lights Consortium (DLC) Qualified Products List and are eligible for rebates from DLC Member Utilities. To view our DLC qualified products, please consult the DLC Qualified Products List at www.design-lights.org/apl

LED CHARACTERISTICS

LEDS

Long-life, high-efficacy, surface-mount LEDs

Lifespar

100,000-hour LED lifespan based on IES LM-80 results and TM-21 calculations

Color Rendering Index

>70

Color Uniformity

PacLights' range of Correlated Color Temperature follows the guidelines of the American National Standard for Specications for the Chromaticity of Solid State Lighting (SSL) Products, ANSI C78.377-2017

OTHER

5-Year Limited Warranty**

The PacLights 5-year, limited warranty covers light output, driver performance and paint finish.

**PacLights's warranty is subject to all terms and conditions found at paclights.com/warranty

CONSTRUCTION

IP Rating

Ingress Protection rating of IP65 for dust and water

Ambient Temperature

Suitable for 50° C (122° F) ambient temperature, minimum starting -40 F°/-40° C

Housing

Die-cast aluminum housing; stainless steel external hardware; silicone gasket.

Mounting Methods

2-3/8" Slipfitter mount, Trunnion mount, Pole mount (for round or square pole)

Green Technology

Mercury and UV free, and RoHS compliant.

Lens

Polycarbonate.

ELECTRICAL

Drivers

0-10V dimming

Input Voltage: 120-277v AC (-UV models) or 480v AC (-HV models), 50-60 Hz Power Factor > 0.95; THD < 20%

Wattage can be adjusted to:

- 80w / 100w / 120w / 150w on FALC/2-150 models
- 170w / 200w / 220w / 240w on FALC/2-240 models
- 240w / 260w / 280w / 310w on FALC/2-310 models

Input Current: FALC/2-150: 1.4A (120v); 0.7A (240v); 0.65A (277v); 0.35A (480v).
FALC/2-240: 2.3A (120v); 1.2A (240v); 1A (277v); 0.6A (480v).
FALC/2-310: 2.9A (120v); 1.5A (240v); 1.3A (277v); 0.8A (480v).

Secondary Surge Protector

10kV (in additional to LED driver's intergrated lightning arrester)

Control Receptacle

NEMA 7-pin twist-lock receptacle with short-cap. Compatible with ANSI C136.1 twist-lock photocell, or C136.41 0-10v 5 or 7-pin twist-lock dimming controls.



FIELD ADJUSTABLE Standard

FIELD ADJUSTABLE LUMEN OUTPUT/WATTAGE



Select the desired output power by sliding the respective Wattage Selection Dip Switches left or right to the desired value, for different lumen outputs. Lumen Output can be changed before, during and after installation.

SURGE PROTECTION Standard

SECONDARY SURGE PROTECTOR



Secondary surge protector can act as the second line of defense, in addtional to the LED driver's intergrated lightning arrester.

PHOTOMETRIC OPTIONS

OPTICS (-T3/-T4/-T5)

For different application needs, FALC offers optics options including type III, type IV and type V light distributions defined by Illuminating Engineering Society of North America (IESNA) classification system for light distribution patterns.







Standard: IES Type III distribution (T3), which is used to provide a larger area of lighting from a position along the perimeter of where lighting is required, or parking lots.

Optional: IES Type IV distribution (T4) will illuminate sides of building façades, walls.

Optional: IES Type V distribution (T5) is perfect for general area lighting.

BUG Rating	IES	В	U	G
/ Wattage	Type	backlight	uplight	glare
	III	3	0	3
80/100/120W	IV	3	0	2
	٧	3	0	1
	III	3	0	3
150/170W	IV	3	0	3
	٧	4	0	2
	III	4	0	4
200-310W	IV	4	0	3
	٧	5	0	2

GLARE SHIELDS (-HG/-FG)

For residential, tourist and conservation areas, facilities must be able to install lighting systems that avoid unwanted illumination onto adjacent properties. PacLights engineered optical systems include glare shield that control light and distribute it on the task at hand to limit light trespass. This allows facilities to install luminaires and poles where they are needed for maximum effectiveness.



Half Glare Shield (-HG)



Full Glare Shield (-FG)



CONTROLS Optional

PHOTOCONTROLS (-PS/-DL/-DM)

PacLights advanced electronic SE-TLP Series Photocontrol provides a unique, durable, and multi-volt control especially designed for 15 years of operation. It utilises inter-locking base/cap design for excellent environmental housing. High temperature base material, along with a UV stabilised, opaque housing ensure our control will last years without degradation. PacLights uses a process of IR filtering a phototransistor which in turn gives a human eye response along with long-term, drift free light sensing for the life of the control.



- Multi-volt operation
- Daylight harvesting models
- Mid-Night dimming models
- High-temperature components
- MOV surge protection
- Meets or exceeds ANSI C136.10

for detail refer to SE-TLP Series specification

BI-LEVEL MOTION CONTROL (-MC)



Motion control detect motions and contains a signature 3-step dimming function, which is perfect for areas that require a light change notice totally switching off the light. Control parameters are adjustable on the sensor, or by an optional wireless commissioning device.



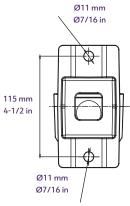


MOUNTS

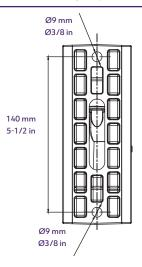
Arm Mount (for square or round pole)

Adjustable Arm Mount (for square or round pole)







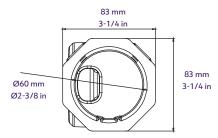


Slipfitter Mount

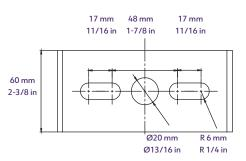
Trunnion Mount

Wall Mount












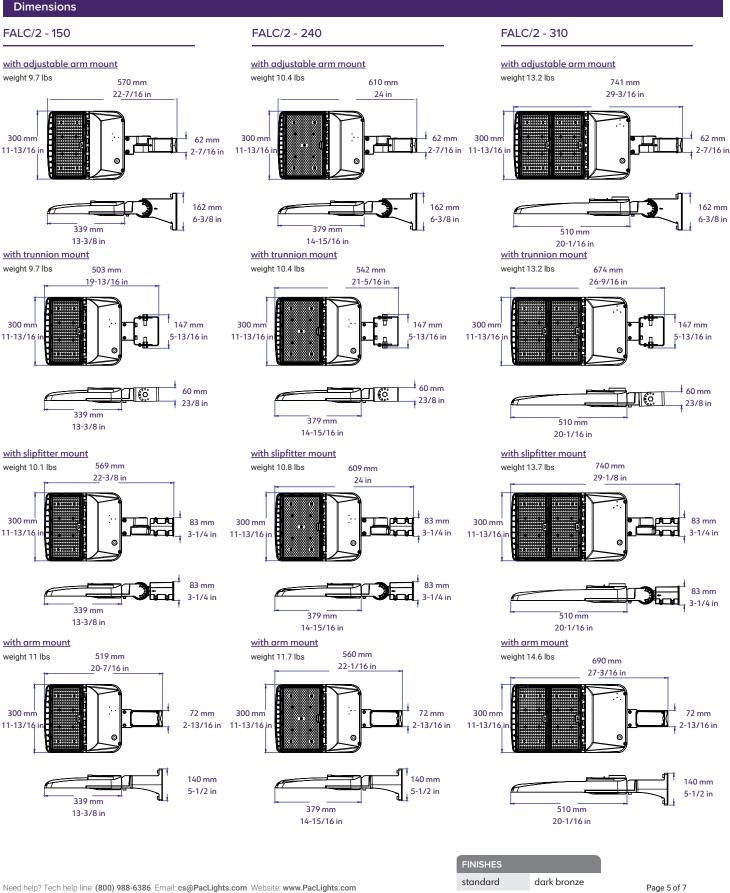














EPA Chart

Pole Mount	Tilt	Single	Dual	Dual	Triple	Triple	Quad	Dual	Triple	Quad
			at 90°	at 180°	at 90°	at 120°	at 90°	side by side	side by side	side by side
	0°	0.23	0.41	0.42	0.60	0.54	0.80	0.46	0.69	0.91
	10°	0.18	0.35	0.35	0.53	0.46	0.69	0.35	0.53	0.71
	20°	0.17	0.34	0.34	0.51	0.44	0.67	0.34	0.52	0.69
	30°	0.21	0.37	0.39	0.54	0.48	0.74	0.42	0.64	0.85
	40°	0.27	0.40	0.45	0.58	0.55	0.80	0.54	0.81	1.08
FALC/2-150	45°	0.30	0.42	0.50	0.60	0.58	0.83	0.61	0.91	1.21
	50°	0.45	0.61	0.72	0.87	0.85	1.21	0.89	1.34	1.79
	60°	0.73	0.99	1.19	1.41	1.39	1.96	1.47	2.20	2.94
	70°	0.95	1.38	1.57	1.96	1.90	2.74	1.90	2.86	3.81
	80°	1.13	1.71	1.89	2.45	2.36	3.40	2.26	3.40	4.53
	90°	1.28	1.99	2.18	2.86	2.77	3.96	2.57	3.85	5.14
	0°	0.25	0.44	0.46	0.65	0.58	0.87	0.50	0.75	0.99
	10°	0.19	0.38	0.38	0.57	0.50	0.75	0.38	0.58	0.77
	20°	0.19	0.37	0.37	0.55	0.48	0.73	0.37	0.56	0.75
	30°	0.23	0.40	0.43	0.59	0.53	0.80	0.46	0.69	0.92
	40°	0.29	0.44	0.49	0.63	0.60	0.87	0.59	0.88	1.17
FALC/2-240	45°	0.33	0.45	0.54	0.66	0.63	0.90	0.66	0.99	1.32
	50°	0.49	0.66	0.79	0.95	0.93	1.31	0.97	1.46	1.94
	60°	0.80	1.08	1.29	1.54	1.51	2.13	1.60	2.39	3.20
	70°	1.04	1.50	1.70	2.13	2.07	2.97	2.07	3.11	4.14
	80°	1.23	1.86	2.05	2.66	2.57	3.70	2.46	3.69	4.92
	90°	1.39	2.16	2.37	3.11	3.01	4.30	2.79	4.19	5.58
	0°	0.35	0.62	0.64	0.91	0.82	1.21	0.69	1.04	1.39
	10°	0.27	0.54	0.53	0.80	0.69	1.06	0.54	0.81	1.08
	20°	0.26	0.52	0.52	0.77	0.67	1.02	0.52	0.79	1.05
	30°	0.32	0.56	0.60	0.83	0.74	1.12	0.64	0.97	1.29
	40°	0.41	0.61	0.68	0.88	0.84	1.21	0.82	1.23	1.64
FALC/2-310	45°	0.46	0.63	0.76	0.92	0.89	1.26	0.92	1.38	1.85
	50°	0.68	0.93	1.10	1.32	1.30	1.84	1.36	2.04	2.72
	60°	1.12	1.51	1.81	2.15	2.12	2.99	2.24	3.35	4.47
	70°	1.45	2.09	2.38	2.99	2.90	4.16	2.90	4.35	5.79
	80°	1.72	2.60	2.88	3.72	3.60	5.18	3.44	5.17	6.89
	90°	1.95	3.02	3.32	4.35	4.22	6.03	3.91	5.86	7.82



PERFORMANCE

FALC/2 - 150

Output wattage field-adjustable to 80w/100w/120w/150w

80W	4000K Neutral	5000K Daylight
LUMENS	12,080	12,240
LM/W	151	153

100W	4000K Neutral	5000K Daylight
LUMENS	15,100	15,300
LM/W	151	153

120W	4000K Neutral	5000K Daylight
LUMENS	18,000	18,240
LM/W	150	152

150W	4000K Neutral	5000K Daylight
LUMENS	22,350	22,650
LM/W	149	151

FALC/2 - 240

Output wattage field-adjustable to 170w/200w/220w/240w

170W	4000K Neutral	5000K Daylight
LUMENS	25,500	25,840
LM/W	150	152

200W	4000K Neutral	5000K Daylight
LUMENS	30,000	30,400
LM/W	150	152

220W	4000K Neutral	5000K Daylight
LUMENS	33,000	33,440
LM/W	150	152

240W	4000K Neutral	5000K Daylight
LUMENS	35,760	36,240
LM/W	149	151

FALC/2 - 310

Output wattage field-adjustable to 240w/260w/280w/310w

240W	4000K Neutral	5000K Daylight
LUMENS	36,000	36,480
LM/W	150	152

260W	4000K Neutral	5000K Daylight
LUMENS	39,000	39,520
LM/W	150	152

280W	4000K Neutral	5000K Daylight			
LUMENS	42,000	42,560			
LM/W	150	152			

310W	4000K Neutral	5000K Daylight			
LUMENS	46,190	46,810			
LM/W	149	151			

ORDERING INFORMATION

FALC[™] generation 2

Family		Model		Input Voltage		ССТ		Optics		Finish		Options
FALC/2 —			-		-[-[-[-[
	150	80w/100w/120w/150w		UV 120-277v	40	4000K	Т3	IES Type III	DB	B Dark Bronze	SF	Slipfitter mount
		wattage field-adjustable		HV 277-480v	50	5000K		IES Type IV	XX	Customized 1	AM	Arm mount (rd./sq. pole)
	240	170w/200w/220w/240w					T5	IES Type V			AD	Adjustable Arm (rd./sq. pole)
		wattage field-adjustable									TM	Trunnion mount
	310	240w/260w/280w/310w									WM	Wall mount
		wattage field-adjustable									HG	Half glare shield
											FG	Full glare shield
											PS	Photocell control
											DL	Photocell + daylight harvesting dimming control
¹ special order, extra charg	ge and	l minimum order may apply									DM	Photocell + daylight harvesting + mid-night dimming control
											MC	Bi-level motion control